

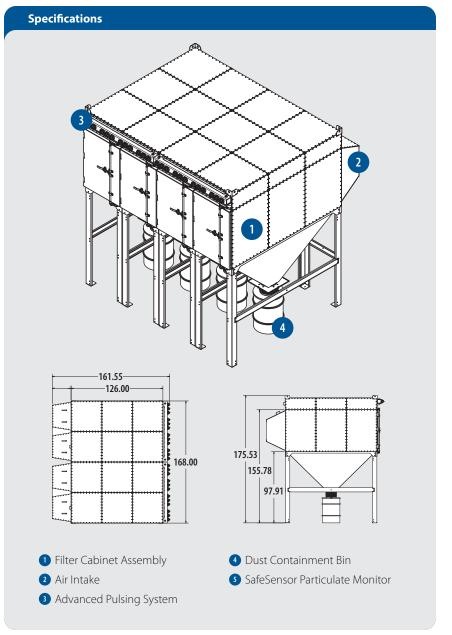
Making a Difference One Breath at a Time.

RDC-8X6-48C

Dimensions w/ intake(s): 162D" x 168W" x 135H"

Base Weight: 14,649 lbs. *Includes base collector, HLL & intake(s)*

Equipment Video	o Link
Controls: ePro 7" touchscreen for ease of use.	0
Heavy Duty Construction: Fully welded 7 & 11 gauge steel	0
Pulsing System: 39 SCFM	0
Filter Design: Included as standard to improve filter life and reduce energy consumption	0
Blower/Motor Combination: designed for energy efficiency	
SafeSensor Particulate Monitor: detects leaks past the filters	
Air Intake: reduces airspeed allowing heavy dust to fall away from filters	0
Warranty: 15 years on the cabinet; 5 years on components (<i>See warranty document for details</i>)	
Fire Suppression (optional): CO ₂ , water	er 🔘
Built-in Stack Silencer (optional): for quiet operation	
After Filters (optional): HEPA or active carbon	0
Explosion Vent (optional): part of a complete NFPA package	0



Part No.	Qty.	Configuration	CFM @ "SP*	PL A:C	EX A:C
Motor					
SH-50-2286-ACF-3550-TM	(1)	50 HP • 22 @ 86%	12,000 @ 15.0	N/A	1.2:1
SH-75-2476-PLR-3550-TM	(1)	75 HP • 24 @ 76%	18,000 @ 15.0	0.8:1	1.8:1
SH-75-4061-ACF-1880-TM	(1)	75 HP • 40 @ 61%	24,000 @ 15.0	1.1:1	2.2:1
SH-75-2476-PLR-3550-TM	(2)	75 HP • 24 @ 76%	36,000 @ 15.0	1.6:1	3.6:1
SH-75-4061-ACF-1880-TM	(2)	75 HP • 40 @ 61%	48,000 @ 15.0	2.1:1	4.4:1
SH-75-2476-PLR-3550-TM	(3)	75 HP • 24 @ 76%	54,000 @ 15.0	2.4:1	N/A
(Usable static)					



Making a Difference One Breath at a Time.

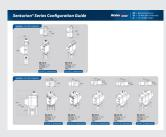
Required Selections	Item Description
Intake Options	
RDC-IT-04	Senturion 4 Wide Standard Intake
RDC-AB-04	Senturion 4 Wide Abrasive Intake*
*Must mount on IT Standard Intak	e
Containment Options	
RDC-HSL-8X6-48C	Senturion 48-Cartridge 20-Gal Hopper & Legs (adds 80" to base height)
RDC-HLL-8X6-48C	Senturion 48-Cartridge 55-Gal Hopper & Legs (adds 98" to base height)
Filter Option	
PL-14D52-M11-SF21-48	Pleatlock M11 Cartridge Filters (MERV 11)
PL-14D52-A15-SF21-48	Pleatlock A15 Cartridge Filters (Nano MERV 15)
EX-14D52-B16-SF21-48	Endurex B16 Cartridge Filters (PTFE MERV 16)
Controls Mounting	
RDC-CTRL-GM	Ground Mounted Control Panel
RDC-CTRL-CM	Collector Mounted Control Panel
RDC-CTRL-WM	Wall Mounted Control Panel
480v & 575v Whip Optio	ons (1 Required per Motor)
15' & 30' Length Available	

Options	Item Description	
After Filters		
RDC-HEPA-8X6	Senturion 48-Cartridge Top Mount Pre-Blower HEPA Filter (adds 40" to base collector height)	
RDC-CARBON-8X6	Senturion 48-Cartridge Top Mount Post-Blower Carbon Filter	
Fire Suppression		
RDC-SPKLR-8X6-48C	Water Sprinkler System	
RDC-CO ₂ -8X6-48C-ID	CO ₂ System w/ Intake Damper*	
RDC-CO2-8X6-48C	CO2 System w/o Intake Damper	
	FM200 Fire Suppression System w/ Intake Damper*	
*Consult with Engineering for F	M200 solutions over 16 cartridges	
Service Platform		
Senturion 8-Wide Service	ce Platform (Includes rails, gate(s) and ladder)*	
*Adds 65" to door side of collect	or	
NFPA Options		
	ST1 NFPA Standard Package*	
	ST2 NFPA Standard Package*	
*Requires selection of HLL optio	n. Includes RAL, explosion vents & controls	
Options and Upgrade	es	
CMR-20	AutoSaver Sensor	
SSG-DTS	SuperSeal Hopper Gate	
BLS-110	Barrel Sensor (requires RDC-CTRL-EX)	
RDC-CTRL-EX	Controls Expansion Module (required for BLS or summer/winter dampers)	

Additional Resources and Downloads (click image to retrieve material)




Owner's Manual



Equipment Configurations



Product Video



Submittal Drawing